
Agilent CSA Spectrum Analyzer N1996A

Exceptional performance...



Traditional Agilent quality and reliability with the performance you need, the convenience you want, and the price you can afford



The Agilent CSA Spectrum Analyzer

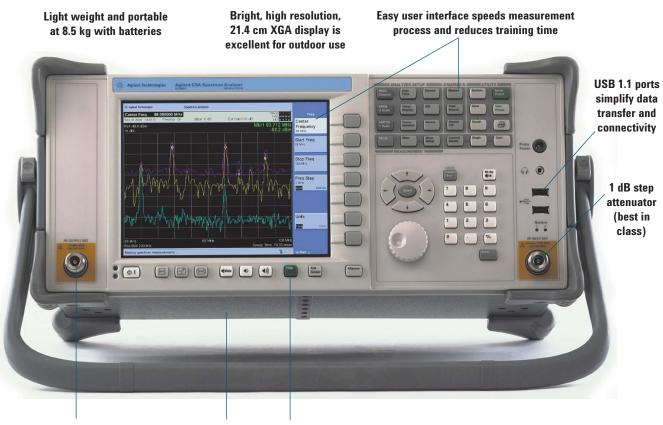
A general purpose spectrum analyzer is the engineer's most flexible test tool. The Agilent CSA spectrum analyzer extends that flexibility with its performance, ease-of-use, and unprecedented reliability.

Performance and quality you expect at a price you can afford

The Agilent CSA spectrum analyzer brings a level of performance not seen previously in a compact spectrum analyzer. The highest dynamic range in its price class is achieved with unmatched distortion performance, substantial noise performance, and standard 10 Hz resolution bandwidth. The instrument also offers overall amplitude accuracy of ± 0.5 dB. Now you get all of this capability and more, with excellent reliability and low service and support costs.

Ease-of-use means greater efficiency

The user interface is designed to give expert users access to all of the power of the Agilent CSA. Logically grouped hard keys, soft keys, and menus allow intuitive control of parameters like input attenuation, bandwidth, and detector type. Features such as auto-tune, auto-scale, auto-range, 1 dB step attenuator, built-in preamp, and onboard help make the Agilent CSA easy to use even for non-experts.




Signal source enables system, cable, and component measurements Shallow depth of 25 cm (with bumpers) conserves bench space **Built-in help**

VSWR bridge is built-in, reducing the complexity of stimulus/response measurements Built-in preamplifier increases sensitivity Traditional Agilent quality and reliability with the performance you need, the convenience you want, and the price you can afford...

Easy to upgrade

Unique among our products, each Agilent CSA spectrum analyzer comes with options installed, ready to be activated. This allows for easy upgrades, enabling users to reconfigure the instrument as needs change. Signal source and preamplifier upgrades may require service center calibration.



Connectivity is simple

Transport data to a PC easily via USB memory device. Download firmware upgrades from the Web into the instrument. Remotely control your instruments using SCPI commands over a 100 base-T LAN.

Accurate, Rugged, Dependable, and Flexible



The Agilent CSA is optimized for manufacturing with its combination of high performance, modern connectivity, and the industry's best reliability.

The instrument was designed for fast sweep speeds in narrow resolution bandwidths and fast inchannel measurements, as well as the highest achievable dynamic range in its price class. Remote control via 100 Base T LAN and SCPI reduce the complexity and time to develop automation software, enhance compatibility with existing systems, and reduce training time for manufacturing staff. All of these attributes are designed to reduce cost-of-test, while the excellent reliability assures the lowest overall cost of ownership.

Now you can afford the excellence of an Agilent spectrum analyzer at each engineer's bench!

You get true Agilent performance with TOI of +18 dBm, 10 Hz minimum RBW (1 Hz minimum VBW) with 10% adjustability, and 1 dB step attenuator. The large, bright, 21 cm, 1024 x 768 pixel, XGA display (best-in-class), convenient form factor, and straightforward portability of data with a USB memory device make the Agilent CSA spectrum analyzer easy to use. Features like auto-tune and auto-scale ensure that newer users can quickly make use of this extensive performance and capability.





The Agilent CSA's field-ready features make it an ideal choice for installation and maintenance of today's complex communication systems.

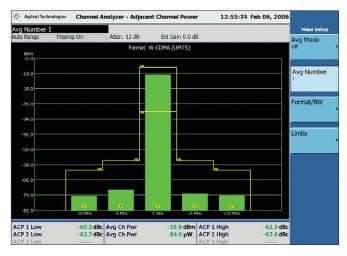
Weighing just 7.5 k (16.5 lbs) with rugged bumpers, and a comfortable, adjustable bail handle, the Agilent CSA spectrum analyzer is able to deliver powerful measurement capability where and when you need it. This analyzer has more than two hours of battery life and a bright, highresolution display, perfect for use in the field. This instrument combines the functionality of a general-purpose spectrum analyzer, network analyzer, and power meter into a simple, easy-to-use package. The built-in VSWR bridge, optional internal signal source, and stimulus/ response measurement suite confirm the Agilent CSA spectrum analyzer as the best installation and maintenance solution in its price class.

The Agilent CSA brings the power of spectrum analysis to the teaching lab, enabling professors to easily communicate signal theory to their students.

Easy transformation between time and frequency domains simplifies the understanding of digital modulation formats. Built-in help and auto-setup features bring full spectrum analysis capability into the hands of aspiring experts. With the shallow form factor conserving valuable lab bench space, exceptional performance, and affordable price, the Agilent CSA spectrum analyzer is a sensible addition to undergraduate and technical teaching lab stations.



Measurements and Features



Communication channel measurements

ten: 0 dE

Ext Gain 0.0 dB

Ref Leve

Elec Atte

Scale Type

Auto Range

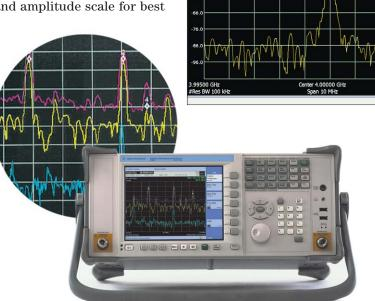
Log

The Agilent CSA spectrum analyzer includes a number of communication system channel measurements, allowing users to accurately assess the performance of common wireless telephony and other channelbased communication systems and components. Using preset format-based or custom parameters, the operator can easily determine distortion levels and channel power using the adjacent channel power function. Similarly, the occupied bandwidth function quickly determines power and bandwidth of signals with complex modulation.

New general purpose features

The Agilent CSA offers a wide range of innovative features designed to assist non-expert users to easily set up and make valid measurements. The one button auto-tune function centers the largest signal on screen and reduces the frequency span, allowing the user to quickly zoom in. Auto-scale sets the reference level and amplitude scale for best

signal viewing. Auto-range performs a full-band background sweep, optimizing input attenuation and preamplifier settings, ensuring that off-screen signals are not compressing the RF stage, assuring accurate measurement results.

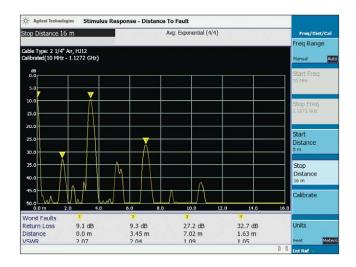


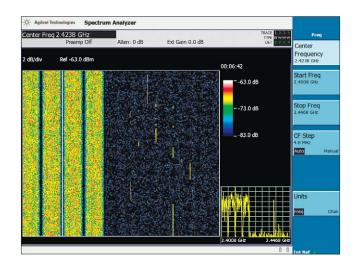
Return loss, cable fault, and insertion loss capabilities

The Agilent CSA's built-in signal source and VSWR bridge enable a powerful range of scalar measurements not commonly found in general purpose spectrum analyzers. With the stimulus/response measurement suite, the Agilent CSA spectrum analyzer can characterize active and passive single and dual-port devices such as cables, filters, amplifiers, multiplexers, antennas, and switches. Measurements included are 1 and 2 port insertion loss, return loss, and distance-to-fault. The combination of robust capabilities and spectrum analysis tools can greatly simplify and accelerate installation and maintenance of complex components and systems.

Use the spectrogram to analyze the stability of a signal over time, or to detect and identify signals interfering with the system of interest.

The spectrogram view is essentially a time capture of spectral activity that can be optimized to focus on an area of interest, detailing differences in the frequency and amplitude of spectral components as a function of time. A common use for spectrograms is in the identification and eradication of unwanted interference in communications systems. Spectrograms can also monitor the stability of a circuit or system over time, temperature, vibration, etc.





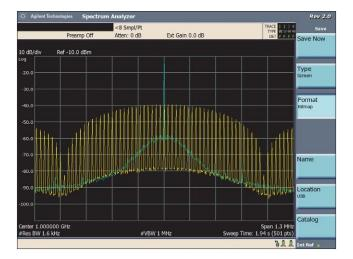
The Agilent CSA's optional modulation measurement suite provides functional and parametric analysis of AM and FM.

Whether you're making modulation depth or frequency deviation measurements for AM or FM devices, the Agilent CSA spectrum analyzer gives you the full range of metrics you need. The detailed measurement information – including deviation, modulation rate, distortion, SINAD, and carrier power – ensures a full understanding of the modulation characteristics. Both time domain and frequency domain views of the data allow you to analyze the signal quickly from different perspectives. The tune-and-listen option capability lets you hear the signal and classify it based on its audio qualities.



Analyze pulsed signals

The CSA clearly and easily displays pulsed signals in the frequency domain. You can measure the amplitude difference between a CW signal and a pulsed signal. The example to the right shows the Sinx/x of a pulsed signal along with the associated CW signal.



Specifications

Frequency				
Range	100 kHz to 3 GHz (Option 503) 100 kHz to 6 GHz (Option 506)			
Frequency readout accuracy	± {frequency indication x frequency reference accuracy + 1% x span + 10% x RBW + 0.5 x [span/(sweep points -1)] + 1Hz}			
Internal reference accuracy	\leq ± 5 ppm/year	(within 2 years	of adjustment)	
Aging rate Temperature stability	≤±2 ppm/year ≤±1 ppm			
· · ·		1. 4.00 ()		
Resolution bandwidth (RBW) Selectivity (60 dB/3 dB bandwidth ratio) Span > 0; RBW ≤ 200 kHz Span > 0; RBW ≥ 250 kHz Zero span; RBW ≤ 10 kHz Zero span; RBW ≤ 200 kHz Zero span	10 Hz to 200 kHz in 10% steps, 250 kHz, 300 kHz, 510 kHz, 1 MHz, 3 MHz, 5 MHz Digital, approximately Gaussian shape < 8.4:1 (nominal) < 4.5:1 (nominal) < 6.5:1 (nominal) < 3:1 (nominal) 3 kHz to 5 MHz in 1, 3, 5 sequence, 250 kHz and 1.25 MHz			
Accuracy (RBW ≤ 200 kHz) (RBW = 250 kHz, 300 kHz, 1 MHz, 3 MHz)	< 2% zero span; < 7% span > 0 (nominal) < 4% zero span; < 4% span > 0 (nominal)			
Video bandwidth (VBW)	1 Hz to 8 MHz and 50 MHz (wide open) 1 Hz to 10 Hz in 1 Hz steps 10 Hz to 3 MHz in 10% steps 4, 5, 6, 8, 30 MHz			
Displayed average noise level (typical)	Preamp on	Preamp off	Preamp on	
	10 Hz RBW	10 Hz RBW	norm to 1 Hz	
500 MHz	-148 dBm	-130 dBm	-158 dBm/Hz	
1 GHz	-146 dBm	-128 dBm	-156 dBm/Hz	
2 GHz	-142 dBm	-124 dBm	-152 dBm/Hz	
3 GHz	-144 dBm	-130 dBm	-154 dBm/Hz	
4 GHz	-142 dBm	-128 dBm	-152 dBm/Hz	
5 GHz 6 GHz	-139 dBm -136 dBm	-125 dBm -122 dBm	-149 dBm/Hz -146 dBm/Hz	
Phase noise	-85 dBc at 10 kHz offset (500 MHz to 2.5 GHz, typical) -124 dBc at 1 MHz offset (10 MHz to 2.2 GHz, nominal) -82 dBc at 10 kHz offset (2.5 to 6 GHz, typical)			
Sweep and trace update times				
Sweep time setting range (zero span) Remote sweep and trace transfer	1 µs to 10 s*			
Span = 0	120 ms minimum			
Span ≤ 100 MHz	300 ms			
Span = 3 GHz Trace points	1 sec Settable 2 to 1001, 401 default			
Amplitude accuracy (20 to 30 °C)				
Overall amp accuracy (95% confidence) (20 to 30 °C, peak detector, preamplifier off, input signal 0 dBm to -50 dBm) Absolute amp accuracy at 50 MHz ref Frequency response (when RBW \leq 200 kHz)	±0.5 dB 10 MHz to 1 GHz ±0.6 dB 1 GHz to 3 GHz ±0.8 dB 3 GHz to 6 GHz ±0.4 dB ±0.7 dB 250 kHz to 10 MHz ±0.4 dB 10 MHz to 1 GHz ±0.6 dB 1 GHz to 2.7 GHz			
	±0.7 dB 2.7 GHz to 3 GHz ±1.1 dB 3 GHz to 6 GHz			
Scale fidelity RBW switching	±0.2 dB (-10 to -80 dBm mixer level) ±0.3 dB			
Attenuator switching	±0.2 dB (nomina	al)		

* RBW dependent, refer to technical specifications for details

Specifications, continued

Amplitude			
Maximum average continuous power	+33 dBm		
(Attenuator \ge 19 dB)			
Maximum DC	50 V dc		
Input attenuator range	0 to 40 dB in 1 dB step +13 dBm (nominal)		
1 dB gain compression			
Spurs and residuals			
Third order intermodulation			
TOI (third order intercept)	+18 dBm nominal		
Second order harmonic (SHI)	+45 dBm (> 700 MHz); +30 dBm (< 700 MHz)		
Input related spurs	< -60 dBc (with exceptions, as noted in the technical specifications)		
Residuals	< -90 dBm (with exceptions, as noted in the technical specifications)		
Preamplifier	100 kHz to 3 GHz (Option P03)		
	100 kHz to 6 GHz (Option P06)		
Gain	22 dB (nominal) < 2.7 GHz		
	18 dB (nominal) < 6 GHz		
Stimulus/response suite	10 MHz to 3 or 6 GHz (N8995A Option SR3 or SR6)		
General			
Internal data storage	2 MB for user states and traces		
Display	21.3 cm (8.4 inches), color, XGA TFT-LCD		
Weight with batteries	8.5 kg		
Weight without batteries	7.5 kg		
Dimensions without bumpers and handles	17.7 x 42.5 x 23.2 cm		
Operating temperature	A/C power: 0 to 40 °C; battery power: 0 to 50 °C		
Probe power output	+15 V at 150 mA		
	-12 V at 150 mA		
EMI compatibility			
Radiated emissions	CISPR 11, Class A		
Conducted emissions	CISPR 11, Class A		
Input/output			
RF input	Type N, female (50 Ω)		
Signal source output	Type N, female (50 Ω)		
USB-A	USB 1.1 (low power device only)		
LAN 10/100 Base-T	RJ-45 connector		
Reference out	BNC (female), 10 MHz, 0 dBm nominal		
Reference in	BNC (female), 1 MHz, 2.048 MHz, 4.95 MHz, 10 MHz, 13 MHz, 15 MHz, 19.6608 MHz,		
	0.5 Hz (even second clock), -5 to +10 dBm nominal		
External trigger input	BNC (female)		
AM/FM modulation analysis			
Demodulation bandwidth	\leq 5 MHz		
Modulation rate range			
100 kHz \leq fc \leq 10 MHz	20 Hz to 10 kHz		
10 MHz \leq fc \leq 3/6 GHz	50 Hz to 200 kHz		
AM demodulation	0. 1000/		
Modulation depth	0 to 100%		
Modulation rate accuracy			
	1 Hz nominal		
Rate < 1 kHz	< 0.1% nominal		
Rate \geq 1 kHz	< 0.1% nominal		
Rate ≥ 1 kHz AM depth accuracy	< 0.1% nominal ±3% of reading nominal		
Rate ≥ 1 kHz AM depth accuracy FM demodulation			
Rate ≥ 1 kHz AM depth accuracy FM demodulation Peak deviation	±3% of reading nominal		
Rate ≥ 1 kHz AM depth accuracy FM demodulation Peak deviation 100 kHz ≤ fc ≤ 10 MHz	±3% of reading nominal Max 40 kHz		
Rate ≥ 1 kHz AM depth accuracy FM demodulation Peak deviation 100 kHz ≤ fc ≤ 10 MHz 10 MHz ≤ fc ≤ 3/6 GHz	±3% of reading nominal		
Rate ≥ 1 kHz AM depth accuracy FM demodulation Peak deviation 100 kHz ≤ fc ≤ 10 MHz	±3% of reading nominal Max 40 kHz		

Ordering Information

N1996A-503 CSA base box 3 GHz (batteries not included)
N1996A-506 CSA base box 6 GHz (batteries not included)
N1996A-P03 Preamp 3 GHz
N1996A-P06 Preamp 6 GHz
N8995A-SR3 Stimulus/response suite (3 GHz)
N8995A-SR6 Stimulus/response suite (6 GHz)
N1996A-271 Spectrogram
N1996A-SRK Stimulus/response cal. kit
N1996A-1CM Rack-mount kit
N1996A-1CP Rack-mount kit with handles
N1996A-BAT Battery pack (2 batteries)
N1996A-BCG External battery charger
N1996A-SCC Soft carrying case
N1996A-HTC Transit case (hard cover)
N1996A-ABA Manual hard copy (English)
N1996A-ABJ Manual hard copy (Japanese)
N1996A-AB2 Manual hard copy (Simplified Chinese)
N1996A-0BW Service documentation
N1996A-AFM AM/FM tune and listen
N8996A-1FP AM/FM demodulation metrics



Stimulus/response calibration kit recommended to improve the accuracy of the stimulus/response measurement suite (N1996A-SRK)

Configuration requirement notes

The Agilent CSA spectrum analyzer includes documentation on a CD and an AC adapter.

- 1. The 3 GHz stimulus/response suite N8995A (Option SR3) requires a frequency range of 100 kHz to 3 GHz (Option 503).
- 2. The stimulus/response suite N8995A (Option SR6) requires a frequency range of 100 kHz to 6 GHz (Option 506).
- 3. The 3 GHz preamplifier (Option P03) is for use with the 100 kHz to 3 GHz frequency range (Option 503).
- 4. The 6 GHz preamplifier (Option P06) is for use with the 100 kHz to 6 GHz frequency range (Option 506).
- 5. The N1996A-HTC transit case is designed to be used with the N1996A-SCC soft carrying case.
- 6. N1996A-AFM AM/FM tune and listen is for both Option 503 and Option 506.
- 7. N8996A-1FP AM/FM Demodulation metric is for both Option 503 and Option 506.





Soft carrying case



External battery charger (batteries not included)



Battery pack (2 batteries)



Agilent Email Updates

www.agilent.com/find/emailupdates Get the latest information on the products and applications you select.

Agilent Direct

www.agilent.com/find/agilentdirect Quickly choose and use your test equipment solutions with confidence.



www.agilent.com/find/open

Agilent Open simplifies the process of connecting and programming test systems to help engineers design, validate and manufacture electronic products. Agilent offers open connectivity for a broad range of system-ready instruments, open industry software, PC-standard I/O and global support, which are combined to more easily integrate test system development.

Remove all doubt

Our repair and calibration services will get your equipment back to you, performing like new, when promised. You will get full value out of your Agilent equipment throughout its lifetime. Your equipment will be serviced by Agilent-trained technicians using the latest factory calibration procedures, automated repair diagnostics and genuine parts. You will always have the utmost confidence in your measurements.

Agilent offers a wide range of additional expert test and measurement services for your equipment, including initial start-up assistance onsite education and training, as well as design, system integration, and project management.

For more information on repair and calibration services, go to

www.agilent.com/find/removealldoubt

www.agilent.com

For more information on Agilent Technologies' products, applications or services, please contact your local Agilent office. The complete list is available at:

www.agilent.com/find/contactus

Phone or Fax

United States: (tel) 800 829 4444 (fax) 800 829 4433

Canada: (tel) 877 894 4414 (fax) 800 746 4866

China:

(tel) 800 810 0189 (fax) 800 820 2816

Europe: (tel) 31 20 547 2111

Japan: (tel) (81) 426 56 7832 (fax) (81) 426 56 7840

Korea:

(tel) (080) 769 0800 (fax) (080) 769 0900

Latin America: (tel) (305) 269 7500

Taiwan:

(tel) 0800 047 866 (fax) 0800 286 331

Other Asia Pacific Countries:

(tel) (65) 6375 8100 (fax) (65) 6755 0042 Email: tm_ap@agilent.com Revised: 11/08/06

Product specifications and descriptions in this document subject to change without notice.

© Agilent Technologies, Inc. 2006, 2007 Printed in USA, March 2, 2007 5989-3678EN



Intel Corporation.

